


# **CCMEP Lifetime Visualization**

#### Zaida Jenkins









## Comprehensive Case Management & Employment Program

- Started in 2016
- Combines TANF and WIOA funding
- Serves young adults between the ages of 14-24
- Helps overcome barriers and achieve self sufficiency
- 14 distinct services delivered at the county level



### Data Source: PIRL

C

Developed by US Departments of Labor and Education



Framework to support understanding, preparation and submission to DOL



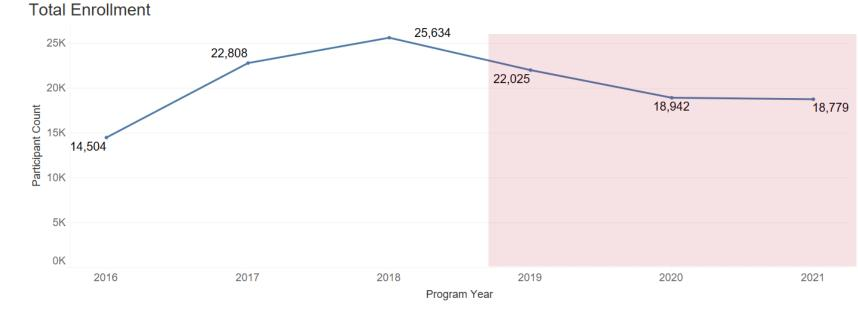
**30 Elements Used for Visualization** 



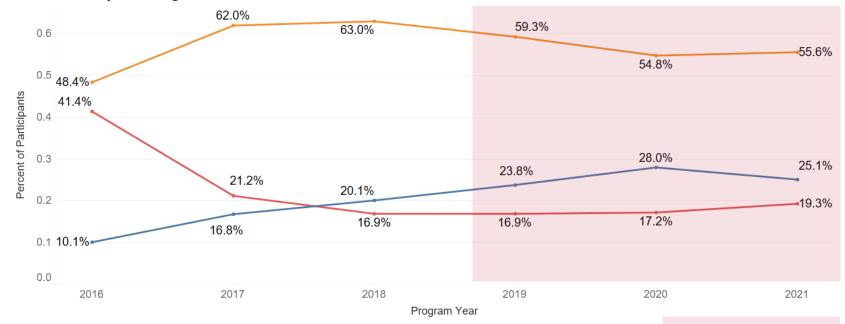


## Statewide Enrollment Dashboard

- 57.25% increase between PY16-17
- Gradual increase in co-funded enrollment



#### Enrollment by Funding Stream





The Ohio State University

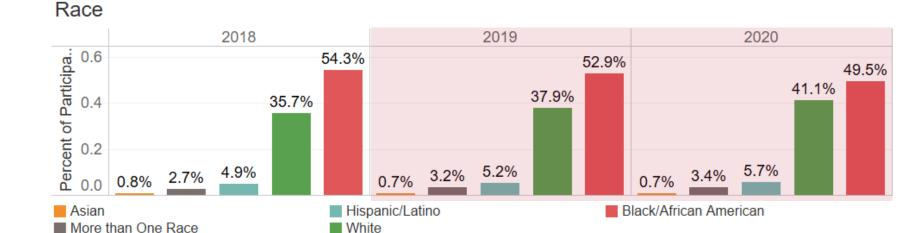
Co-Funded WIOA Only TANF Only

**COVID-19** Pandemic

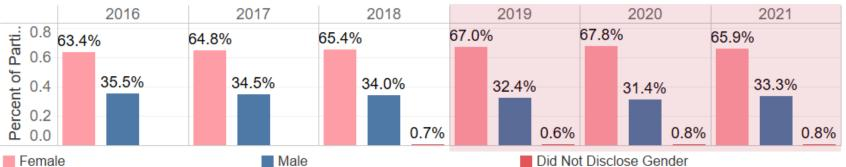
## Statewide Demographic Dashboard

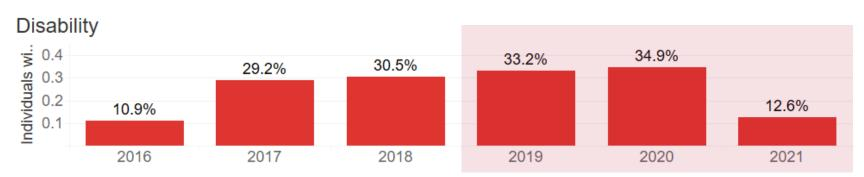
- Primarily Black/African American and White
- Growing Hispanic/Latino Population
- Consistent Female dominance











#### COVID-19 Pandemic

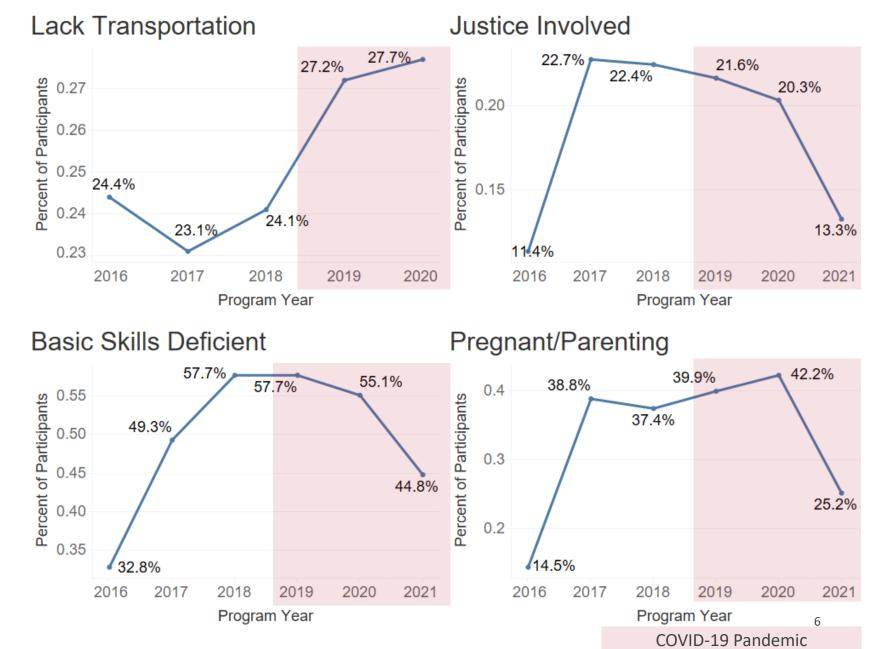
#### **Statewide Characteristics Dashboard**

### Statewide Characteristics Dashboard

- Sharp declines during COVID-19 for justice involved, basic skills deficient and pregnant/parenting participants
- Approximately half of all participants perform below a 9<sup>th</sup> grade level



THE OHIO STATE UNIVERSITY



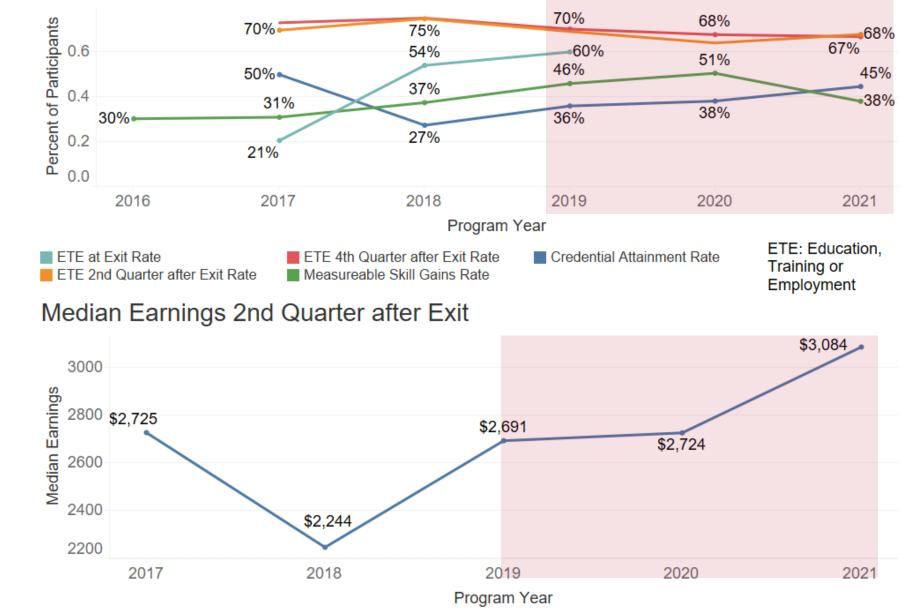
## Statewide Performance Dashboard

- Average ~70% rates of education, training or employment 2Q and 4Q after exit
- 13.17% increase in median earnings

**HE OHIO STATE UNIVERSITY** 



#### Performance Metrics



#### COVID-19 Pandemic

# Thank You

### OERC PSDS Support

### **CCMEP** Team

#### Josh Hawley Evelyn Arrey Ceanna Burnheimer Seong Ji Jeong

Gerrie Cotter Theresa Groth-Joynt Angie Lancaster Abbi DeLisio Catherine Rafferty Tiffany Day Yvonne McDaniel Chris Evans

#### Interns

Cordelia Van der Veer Elizabeth Yirava Alyssa Gebby



THE OHIO STATE UNIVERSITY

# **Questions?**



